

ETA-Danmark A/S Göteborg Plads 1 DK-2150 Nordhavn Tel. +45 72 24 59 00 Internet <u>www.etadanmark.dk</u> Authorised and notified according to Article 29 of the Regulation (EU) No 305/2011 of the European Parliament and of the Council of 9 March 2011



European Technical Assessment ETA-21/0461 of 2024/07/02

I General Part

Technical Assessment Body issuing the ETA and designated according to Article 66 of the Regulation (EU) No 305/2011: ETA-Danmark A/S

Trade name of the construction product:	NBR-Plus
Product family to which the above construction product belongs:	Fire stopping product – penetration seals.
Manufacturer:	Flamro Brandschutz-Systeme GmbH Am Sportplatz 2 DE-56291 Leiningen Tel +49 4105 4090 0 Internet <u>www.flamro.de</u>
Manufacturing plant:	Plant LEI
This European Technical Assessment contains:	20 pages including 11 annexes which form an integral part of the document
This European Technical Assessment is issued in accordance with Regulation (EU) No 305/2011, based on:	European Assessment Document (EAD) No. 350454-00-1104 Fire Stopping and fire sealing products – Penetration seals
This version replaces:	The ETA with the same number issued on 2021-05- 21

Translations of this European Technical Assessment in other languages shall fully correspond to the original issued document and should be identified as such.

Communication of this European Technical Assessment, including transmission by electronic means, shall be in full (excepted the confidential Annex(es) referred to above). However, partial reproduction may be made, with the written consent of the issuing Technical Assessment Body. Any partial reproduction must be identified as such.

II SPECIFIC PARTS

1 Technical description of product

The NBR-Plus Fire Protection Wrap is an intumescent material with a width of 2 x 62,5 mm or 125 mm and a thickness of approx. 1,5 mm, which is wrapped in one or more layers around the pipe or the pipe insulation. The NBR-Plus Fire Protection Wrap is installed in openings in fire classified walls or floors around pipes through walls made from concrete, aerated concrete, masonry, light weight partition structures, CLT (cross laminated timber) and shaft wall constructions, concrete floors or CLT floors.

The construction product NBR-Plus is produced in rolls, cut at factory. It may also be delivered as intumescent strips, mats, cuts, and stamps (bands, blocks, pads) of dimension of request.

The intumescent product may be equipped on one side with a self-adhesive tape and/or on the other side with a lamination. A glass filament fabric serves as the carrier material.

Detailed specifications for identification and performance criteria for fire safety regarding the construction product are given in the annexes of this ETA.

2 Specification of the intended use(s) in accordance with the applicable European Assessment Document (hereinafter EAD)

The construction product NBR-Plus is intended for use as a component with a fire protection effect in building elements, assembled systems or constructions that are subject to requirements related to fire protection. Their reactive effect prevents heat transmission and fire spreading in the event of fire.

Within the scope of this ETA, the fire resistance was demonstrated for pipes made of non-combustible Materials with combustible insulation made of e.g. FEF. Pipe penetrations seals are used to seal off openings in fire resistant walls or floors, which are penetrated by pipes, and serves to preserve the walls or floors fire resistance in the area of the penetrations. More information in table 3: "Performance of the product and references to the methods used for its assessment".

The intumescent fire sealing products are to be installed according to the manufacturer's installation manual.

The provisions made in this European Technical Assessment are based on an assumed intended working life of the NBR-plus of 10 years, provided the manufacturers conditions for the packaging, transport, storage, installation, use, maintenance and repair are met.

The indications given on the working life cannot be interpreted as a guarantee given by the producer or Assessment Body but are to be regarded only as a means for choosing the right products in relation to the expected economically reasonable working life of the works.

3 Performance of the product and references to the methods used for its assessment

Characteristic	Assessment of characteristic			
3.1 Safety in case of fire (BWR2)				
Reaction to fire	The product is classified as class E in accordance with EN13501-1, and the EC Delegated regulation 2016/364/EU.			
Resistance to fire	See annex 1 to 11			
3.2 Hygiene, health, and the environment (BWR3) Content, emission and/or release of dangerous substances*	No performance assessed			
Air permeability	No performance assessed			
Water Permeability	No performance assessed			
3.3 Safety and accessibility in use (BWR4) Mechanical resistance and stability	No performance assessed			
Resistance to impact/movement	No performance assessed			
Adhesion	No performance assessed			
Durability	Use category: Type X			
3.4 Protection against noise (BWR5)				
Airborne sound insulation	No performance assessed			
3.5 Energy Economy and heat retention (BWR6)				
Thermal properties	No performance assessed			
Water vapour permeability	No performance assessed			
See additional information in section $3.9 - 3.10$.				

*) See additional information in section 3.9 - 3.10.

*) In addition to the specific clauses relating to dangerous substances contained in this European technical Assessment, there may be other requirements applicable to the products falling within its scope (e.g., transposed European legislation and national laws, regulations and administrative provisions). In order to meet the provisions of the Construction Products Regulation, these requirements need also to be complied with, when and where they apply.

3.9 Methods of verification

The product is fully covered by EAD 350454-00-1104 Firestopping and fire sealing products, Penetration Seals as a penetration seal, and fulfils the requirement for use category: X - Intended for use in conditions exposed to weathering. Products that meet requirements for type X, meet the requirements for all other types.

3.10 General aspects related to the fitness for use of the product

The European Technical Assessment is issued for the product based on agreed data/information, deposited with ETA-Danmark, which identifies the product that has been assessed and judged. Changes to the product or production process, which could result in this deposited data/information being incorrect, should be notified to ETA-Danmark before the changes are introduced. ETA-Danmark will decide if such changes affect the ETA and consequently the validity of the CE marking based on the ETA and if so whether further assessment or alterations to the ETA, shall be necessary.

Additionally, the product was tested under specific application conditions according to EOTA TR 024, section 4.3:

- Exposure to a constant temperature of 80 °C for 40 days,
- Exposure to permanent wetness (water-immersion and permanent condensation) 4 weeks
- Exposure to solvents such as Butylacetat, Butanol, solvent naphtha and fuel oil
- Subsequent overpainting (tested with coatings based on acryl dispersion, alkyd resin, polyurethane acryl and epoxide resin)
- Exposure to intimate contact with plastics (PVC, PE)
- Exposure to intimate contact with metals (steel, copper aluminium)

After the exposure according to EOTA TR 024 no essential changes of the intumescent properties, expansion rate and expansion pressure could be detected.

It is assumed that:

- damages to the penetration seal are repaired accordingly,
- the installation of the penetration seal does not affect the stability of the adjacent building element – even in case of fire,
- the installations are fixed to the adjacent building element in accordance with the relevant regulations in such a way that, in case of fire, no additional mechanical load is imposed to the penetration seal.
- The support of the installations is maintained for the required period of the fire resistance and
- Pneumatic dispatch systems, compressed air systems, etc. are switched off by additional means in case of fire.

This European Technical Assessment does not address any risks associated with the emission of dangerous liquids or gases caused by failure of pipes in case of fire nor does it prove the prevention of the transmission of fire through heat transfer via the medium in the pipes.

The risk of downward spread of fire caused by burning material which drips through a pipe to floors below, is not considered in this European Technical Assessment (see EN 1366-3:2009, clause 1)

The durability assessment does not make account of the possible effect on the penetration seal of substances permeating through the pipe walls.

The assessment does not cover the avoidance or the destruction of the penetration seal or of the adjacent building elements by forces caused by temperatures changes in case of fire. This has to be considered when designing the piping system.

NBR-plus is manufactured in accordance with the provisions of this European Technical Assessment using the manufacturing processes as identified in the inspection of the plant by the notified inspection body and laid down in the technical documentation.

4 Attestation and verification of constancy of performance (hereinafter AVCP) system applied, with reference to its legal base

4.1 AVCP system

According to the decision 1999/454/EC of the European Commission, as amended, the system(s) of assessment and verification of constancy of performance is **system 1** (see Annex V to Regulation (EU) No 305/2011).

5 Technical details necessary for the implementation of the AVCP system, as provided for in the applicable EAD

Technical details necessary for the implementation of the AVCP system are laid down in the control plan deposited at ETA-Danmark prior to CE marking.

Issued in Copenhagen on 2024-07-02 by **Thomas Bruun** Managing Director, ETA-Danmark

Product details, definitions, and specification of intended use

Product and performance of the FLAMRO NBR-Pluas Fire Protection Wrap:

Property	Parameter	Method
Density	1,10 g/cm³ - 1,68 g/cm³	3.1.5 of EOTA TR No 024
Content of non-volatile components	No performance assessed	
Weight loss due to heating	No performance assessed	
Dimensions	0,8 mm to 3,6	3.1.2.1 of EOTA TR No 024
Expansion ratio	21,8 nominal thickness 1,0 mm max +/- 20[%] interval <u>17,4 – 26,2.</u> 19,4 nominal thickness 3,0 mm max +/- 20[%] interval <u>15,5 – 23,3</u>	3.1.12 of EOTA TR No 024

General information and construction details

A.2 General information:

A.2.1 Wall/floor constructions

a. Flexible wall

Flexible wall constructions with metal studs, with ≥ 2 panel layers of ≥ 12.5 mm panel thickness on each side of the wall and Euroclass A1 insulation with a density of ≥ 100 kg/m³. Flexible wall constructions with timber studs, with ≥ 2 panel layers of ≥ 12.5 mm panel thickness on each side of the wall.

No part of the penetration seal is closer than 100 mm to a stud or timber transom.

The gap between the penetration seal and the studs/ timber transoms is sealed by at least 100 mm insulation of class A1 or A2 according to EN 13501-1

b. Aerated concrete wall

The wall must have a minimum thickness of 100 mm and comprise aerated concrete with a minimum density of \geq 350 kg/m³

c. Aerated concrete floor

The floor must have a minimum thickness of 150 mm and comprise aerated concrete with a minimum density of 500-550 kg/m 3

A.3 Construction details

• Penetration seal:

- NBR-plus intumescent fire protection wraps
- Numbers/width: 1 x 125 mm or 2 x \geq 62,5 mm
- Thickness: ~ 1,5 mm
- o Layers: According to table

• Protective insulation:

- o With or without protective insulation made of Rockwool "Klimarock" or FEF-Insulation.
- Length and width: According to table.

• Annular gap filling material:

Ablative or intumescent filler or non-combustible material (class A1 or A2-sl, d0 according to EN 13501-1) as e.g. concrete, cementitious or gypsum mortar.

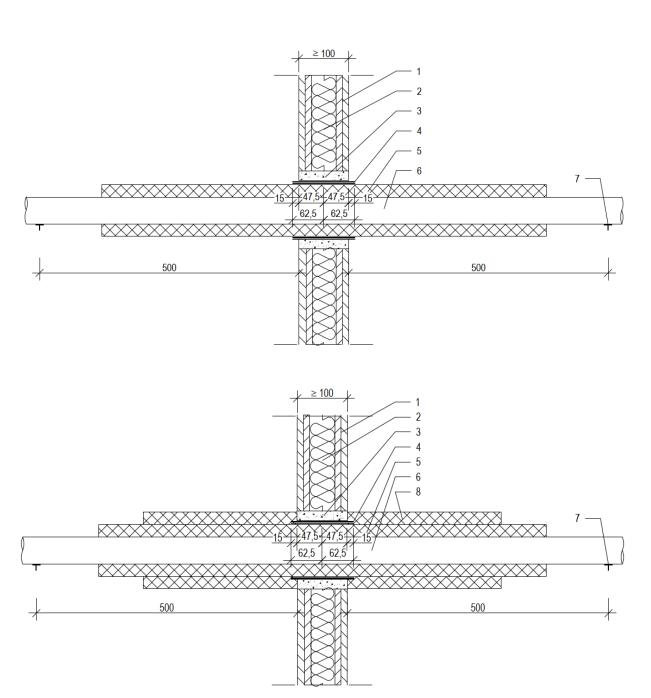
Back-up filling material:

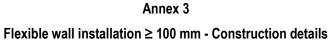
Loose stone wool.

• Working Space:

Working space between services ≥ 100 mm, gap – except for services marked "zero distance".

NBR-plus	
General information / Construction details	





1. Flexible wall \geq 100 mm thickness

- 2. Mineral fibre board
- 3. Closure of annular gap
- 4. Intumescent wrap

- 5. Pipe insulation
- 6. Combustible pipe
- 7. First support

Dimensions in mm

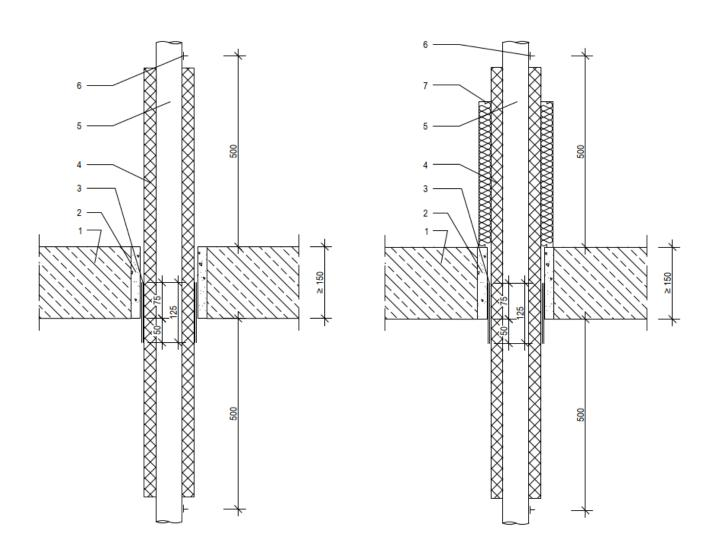
NBR-plus Flexible wall installation ≥ 100 mm - Construction details

Annex 3.1

Flexible wall installation ≥ 100 mm - Fire resistance classes

Non-combustible pipes of copper, steel, stainless steel or cast iron with insulation made of FEF

Fire resistanc	e classes							
Pipe		Insu	Insulation		Protective	insulation		
Type of pipe	Ø [mm]	Wall thickness [mm]	Туре	Thickness [mm]	Layers	Туре	Thickness [mm]	Classification
	< 15.0			10,0	1			
Copper, Steel,	≤ 15,0	0,8 - 14,2		10,0 - 38,0				
Stainless steel, Cast iron	> 15,0 - ≤ 54,0			19,0 - 38,0		-	-	
	> 54,0 - ≤ 88,9	1,5 - 14,2		25,0		FEF		51 400 0/11
	> 15,0 - ≤ 88,9	0,8 - 14,2	FEF	19,0 - 38,0	2			EI 120-C/U
Steel,	> 88,9 - ≤ 114,3	2,0 - 14,2					19 x 250	
Stainless steel, Cast iron	> 114,3 - ≤ 159,0	3,2 - 14,2						
	> 159,0 - ≤ 219,1	4,0 - 14,2		25,0 - 38,0			38 x 250	
Copper, Steel,	≤ 42,0	0,8 - 14,2	FEE	10,0	1			5100.0//1
Stainless steel, Cast iron	> 42,0 - 88,9	1,2 - 14,2	FEF	19,0 - 38,0	2	-	-	EI 90-C/U
Steel, Stainless steel, Cast iron	> 219,1 - ≤ 323,9	4,0 - 14,2	FEF	39,0 - 48,0	2	Lamella mat	30 x 500	EI 60-C/U



Annex 4 Aerated concrete floor installation ≥ 150 mm - Construction details

1. Aerated concrete floor \geq 100 mm thickness

2. Closure of annular gap

- 3. Intumescent wrap
- 4. Pipe insulation

NBR-plus

- 5. Combustible pipe
- 6. First support
- 7. Protective insulation

Dimensions in mm

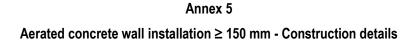
Aerated concrete floor installation ≥ 150 mm - Construction details

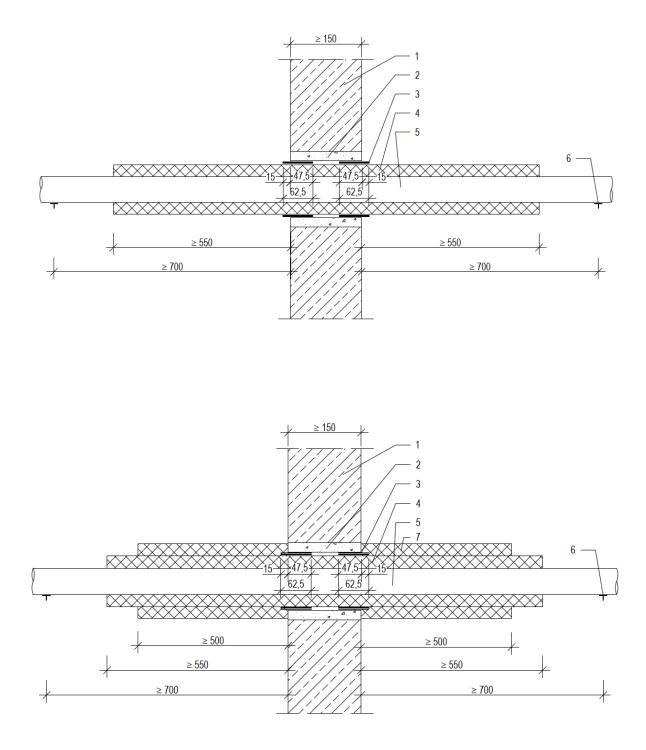
Annex 4.1

Aerated concrete floor installation ≥ 150 mm - Fire resistance classes

Non-combustible pipes of copper, steel, stainless steel or cast iron with insulation made of FEF or glass wool

Fire resistance	e classes								
Pipe			Insulation		Intumescent wrap	Protective insulation			
Type of pipe	Ø [mm]	Wall thickness [mm]	Туре	Thickness [mm]	Layers	Туре	Thickness [mm]	Classification	
	≤ 60,0	0,6 - 14,2	FEF	13,0 - 40,0					
	> 60,0 - ≤ 88,9	45 440		25,0	_				
Copper, Steel,	≤ 54,0	1,5 - 14,2		20,0 - 50,0	2				
Stainless steel, Cast iron			Olasawash	40,0		-	-		
	≤ 88,9	2,0 - 14,2	Glass wool	80,0	3	-			
				100,0	4	-		EI 120-C/U	
	≤ 108,0	2,0 - 14,2		19,0 - 39,0	2	-	-		
	≤ 219,1	4,5 - 14,2	FEF	19,0 - 26,0		Lamella mat	60 x 500		
Steel, Stainless steel, Cast iron	≤ 273,0	5,0 - 14,2		25,0 - 26,0	2				
Cast IION	< 202.0	5,6 - 14,2		25,0			60 x 750		
	≤ 323,9		5,6 - 14,2	5,6 - 14,2		25,0 - 50,0	3	- FEF	
				10,0	1				
Connor	≤ 42,0	0,6 - 14,2			1	-			
Copper, Steel,				9,0 - 40,0					
Stainless steel, Cast iron	> 42,0 - ≤ 60,0	1,2 - 14,2		13,0 - 40,0		-	-	EI 90-C/U	
	> 60,0 - ≤ 88,9	1,5 - 14,2	FEF	19,0 – 38,0	2				
	≤ 114,3	3,2 - 14,2		13,0 - 40,0	2				
	≤ 159,0	0,6 - 14,2		25,0 - 38,0		FFF	25 x 250		
Steel, Stainless steel, Cast iron	> 159,0 - ≤ 219,1	4,0 - 14,2		25,0 - 38,0		FEF	38 x 250		
	≤ 219,1	4,5 - 14,2	Glass wool	60,0	3				
	≤ 323,9	5,6 - 14,2	GIASS WOUL	100,0	4		-		





- 1. Concrete wall ≥ 150 mm thickness
- 2. Closure of annular gap
- 3. Intumescent wrap
- 4. Pipe insulation

- 5. Combustible pipe
- 6. First support
- 7. Protective insulation

Dimensions in mm

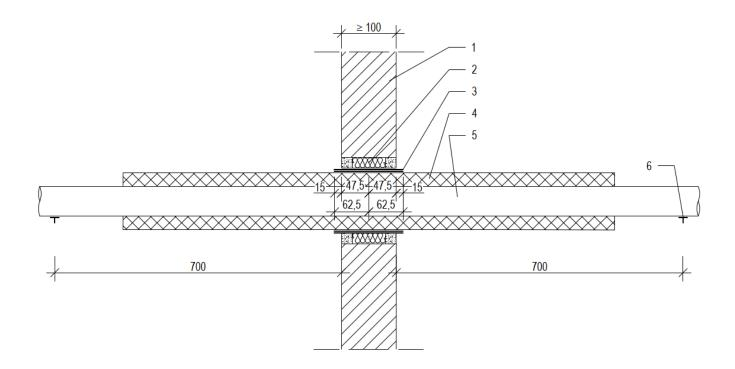
NBR-plus

Annex 5.1 Aerated concrete wall installation ≥ 150 mm - Fire resistance classes

Non-combustible pipes of copper, steel, stainless steel or cast iron with insulation made of FEF or glass wool

Fire resistance	Fire resistance classes									
	Pipe		Insula	Insulation		Intumescent wrap Protective insulation				
Type of pipe	Ø [mm]	Wall thickness [mm]	Туре	Thickness [mm]	Layers	Туре	Thickness [mm]	Classification		
				50,0	3	Lamella mat				
Steel, Stainless steel, Cast iron	≤ 323,9	5,6 - 14,2	FEF	25,0	2		60 x 750	EI 120-C/U		
	- 020,0	5,0 - 14,2	FEF	50,0	3	FEF	00 x 7 30			
				25,0 - 50,0	U U					
Steel, Stainless steel, Cast iron	≤ 114,3	3,2 - 14,2	FEF	19,0	2	-	-	EI 90-C/U		
	≤ 114,3	3,2 - 14,2		19,0 – 25,0	2		-			
Steel, Stainless steel, Cast iron	≤ 168,3	4,0 - 14,2	FEF	25,0	2	-		EI 60-C/U		
				50,0	3					

CLT wall installation \ge 100 mm - Construction details and fire resistance classes



Fire resistances classes

Non-combustible pipes of copper, steel, stainless steel or cast iron with insulation made of FEF

Fire resistance classes								
Ріре		Insulation		Intumescent wrap	Protective insulation			
Type of pipe	Ø [mm]	Wall thickness [mm]	Туре	Thickness [mm]	Layers	Туре	Thickness [mm]	Classification
Copper, Steel,	≤ 28,0	1,0 - 14,2	FEF	9,0 – 19,0	2	-	-	EI 90-C/U
Stainless steel, Cast iron	≤ 60,0	0,6 - 14,2		9,0 - 21,0				EL 60. 0 //1
Steel, Stainless steel, Cast iron	≤ 110,0	1,0 - 14,2		9,0 - 23,0				EI 60-C/U

- 1. Application CLTwall \geq 100 mm thickness
- 2. Closure of annular gap
- 3. Intumescent wrap

NBR-plus

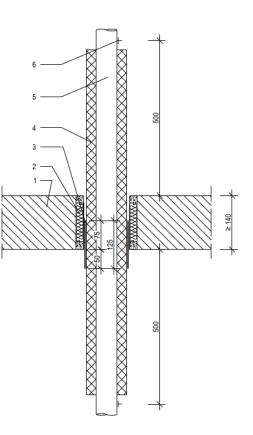
- 4. Pipe insulation
- 5. Combustible pipe
- 6. First support

Dimensions in mm

CLT wall installation ≥ 100 mm - Construction details and fire resistance classes

CLT floor installation \ge 140 mm - Construction details and fire resistance classes

Construction details



Fire resistance classes

Non-combustible pipes of copper, steel, stainless steel or cast iron with insulation made of FEF

Fire resistance classes								
Pipe		Insula	Insulation		Intumescent wrap Protective insulation			
Type of pipe	Ø [mm]	Wall thickness [mm]	Туре	Thickness [mm]	Layers	Туре	Thickness [mm]	Classification
Copper, Steel, Stainless steel, Cast iron	≤ 54,0	1,0 - 14,2	FEF	9,0 – 21,0	2	-	-	EI 90-C/U
Steel, Stainless steel, Cast iron	> 54,0 - ≤ 110,0	1,0 - 14,2	FFF	23,0	2	-	-	EI 90-C/U
	≤ 110,0		FEF	9,0 - 23,0				EI 60-C/U

1. Application CLT floor \geq 140 mm thickness

2. Closure of annular gap

3. Intumescent wrap

NBR-plus

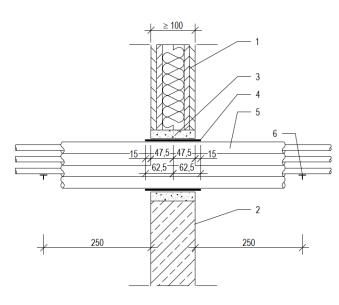
- 4. Pipe insulation
- 5. Combustible pipe
- 6. First support

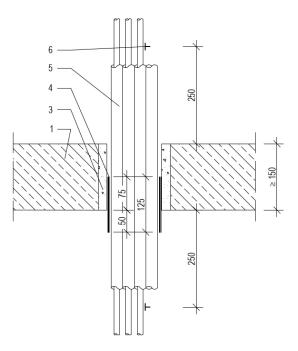
Dimensions in mm

|--|

Annex 8 Electrical installation conduits (EIC) - Construction details and fire resistance classes

Construction details





Fire resistance classes

Fire resistance classes							
Service		Cable	Intumescent wrap	Fire resist	ance class		
		Cable	Layers	Wall	Floor		
EIC made of plastic	Ø ≤ 32 mm	-	1	EI 120 U/U	EI 120 U/U		
	Ø ≤ 63 mm		2				
EIC made of plastic (bundle) (single EIC $\leq \emptyset$ 32 mm)	Ø ≤ 100 mm	With/without	2				
Linear arrangement of plastic EIC (single EIC $\leq \emptyset$ 32 mm)	≤ 3 pcs.		1				

- 1. Flexible wall \geq 100 mm thickness
- 2. Rigid wall \geq 100 mm thickness
- 3. Closure of annular gap

NBR-plus

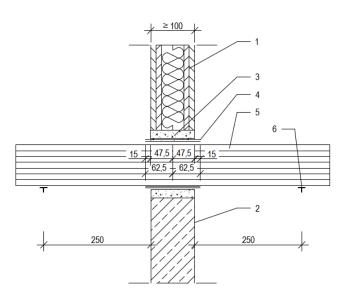
- 4. Intumescent wrap
- 5. Electrical installation conduit
- 6. First support

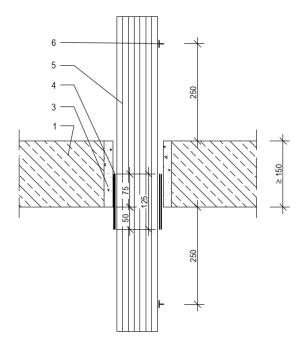
Dimensions in mm

Electrical installation conduits (EIC) - Construction details and fire resistance classes

Annex 9 Speedpipes - Construction details and fire resistance classes

Construction details





Fire resistance classes

Fire resistance classes								
Service		Intumescent wrap	Fire resist	ance class				
		Layer	Wall	Floor				
Speedeiree	Bundle- $\emptyset \le 50,0$	1	EI 420 11/11	EL 420 11/11				
Speedpipes	Single- $\emptyset \le 14,0$		EI 120 U/U	EI 120 U/U				

1. Flexible wall \geq 100 mm thickness

- 2. Rigid wall ≥ 100 mm thickness
- 3. Closure of annular gap

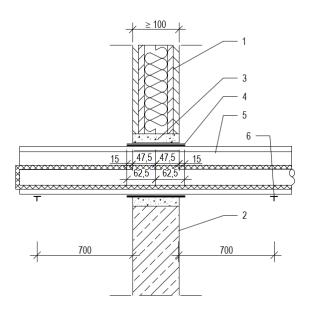
- 4. Intumescent wrap
- 5. Speedpipes
- 6. First support

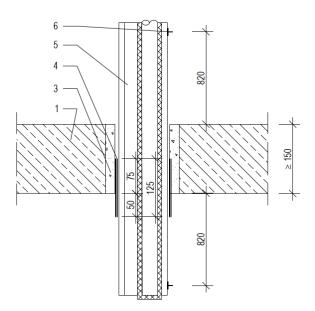
Dimensions in mm

NBR-plus Speedpipes - Construction details and fire resistance classes

Annex 10 HVAC-split line combinations - Construction details and fire resistance classes

Construction details





Fire resistance classes

Fire resistance classes			
Service	Intumescent wrap	Fire resistance class	
	Layer	Wall	Floor
Copper pipe $\leq 2x \emptyset \leq 18$ + PE-Foam 9 mm + 1x PVC-U/PVC-C pipe $\emptyset \leq 25x 1,5$ mm + $\leq 3x$ cables $\emptyset \leq 14$ mm	2	El 120	El 120
Copper pipe $\leq 2x \emptyset \leq 22$ + PE-Foam 9 mm + 1x PVC-U pipe $\emptyset \leq 25$ mm + $\leq 2x$ cables $\emptyset \leq 21$ mm	2 + lamella mat ≥ 250x30 mm	-	EI 90

- 1. Flexible wall \geq 100 mm thickness
- 2. Rigid wall \geq 100 mm thickness
- 3. Closure of annular gap

NBR-plus

- 4. Intumescent wrap
- 5. HVAC-split line combinations
- 6. First support

Dimensions in mm

HVAC-split line combinations - Construction details and fire resistance classes

Description of possible additional components of the penetration seal

Description	Performance	Sample Product
Insulation made of flexible elastomeric foam (FEF) in accordance with EN 14304	Reaction to fire class acc. to EN 13501-1: B-s3, d0 resp. D-s1, do	Armalok 50 Armalok 100 ArmaFlex SE ArmaFlex XG AF/ArmaFlex XG AF/ArmaFlex Evo SH/ArmaFlex Evo SH/ArmaFlex Smart HT/ArmaFlex Smart HT/ArmaFlex Smart HT/ArmaFlex Ultima Kaiflex HT s2 Kaiflex KK Kaiflex KKplus s2 Kaiflex KKplus s3 FLEXEN Heizungskautschuk s2 FLEXEN Heizungskautschuk s2 FLEXEN Heizungskautschuk s2 FLEXEN Kältekautschuk Plus s2 isopren Plus isopren Polar Plus K-FLEX ST K-FLEX ST K-FLEX ST K-FLEX ST Eurobatex SC Eurobatex H Eurobatex H Eurobatex H Eurobatex H Eurobatex H Super Eurobatex Glastec
Insulation made of polyethylene foam (PEF) in accordance with EN 14313	Reaction to fire class acc. to EN 13501-1: E	KeKelit Lexel Würth FLEXEN PE Würth FLEXEN Schallschutz Steinbacher Steinoflex 440 (Geberit)
Loose mineral wool in accordance with EN 14303	Reaction to fire class acc. to EN 13501-1: A1 Melting point: ≥ 1000 °C	Knauf Insulation LW; Rockwool "ProRox LF 970"
Mineral fibre board in accordance with DIN EN 13162	Reaction to fire class acc. to EN 13501-1: A1 Nominal Density: ≥ 150 kg/m ³ Melting point: ≥ 1000 °C	Rockwool "Hardrock 040" Paroc Pyrotech Slab 160 Rockwool "RP-GF 70"